Brand Guidelines





Introduction

The Joint Genome Institute logo possesses smooth, flowing lines that pay tribute to the helical sculpture that is the centerpiece of the institute. Energy and microbial dark matter spiral along the helix lattice work (grays) with the other colors portraying photosynthesis (green), water (blue), earth (terracotta), and sunlight (yellow).Please review these usage guidelines to help protect the JGI brand, and always use the identity with great care.

Table of Contents

Brand Guidelines	1
Introduction	2
Table of Contents	3
Logo	4
Logo / Elements	5
Logo / Clear Space	6
Logo / Berkeley Lab Branded	7
Logo / Position and Order of Logo Footer	8
Logo Variation / Acceptable / Horizontal	9
Logo Variation / Acceptable / Stacked	10
Logo Variation / Acceptable / Indicia and Icon	11
Logo Variation / Acceptable / Reverse Color Icon on LBL Blue Background	12
Logo / Unacceptable	13
Logo / JGI Family	14
Color	15
Using Color / Primary	16
Using Color / Secondary and Tertiary	17
Typography	18
Typography / Print and Presentations	19
Typography / Website	20
Templates	21
Presentations / PowerPoint, Keynote, and Google Slides	22
Microsoft PowerPoint / Horizontal Posters	23
Microsoft PowerPoint / Vertical Posters	24
Microsoft Word / Memos and Letterhead	25
Business Card / Specifications and Ordering	26
Contact	27





Logo / Elements

The **JGI Logo** is the combination of four separate elements: The **initialism** and the **icon** (which constitute the **indicia**), next to the **logotype** and the **DOE tag**. The full-color logo shown below is the primary and preferred visual identification.




Logo / Clear Space

The JGI LOGO requires a safe area of approximately one full-letter height around all text edges, on all four sides. The fullletter height is based on the JGI logotype. This safe area protects the logo from clutter, impingement and brand confusion when used in conjunction with other graphic elements.



Logo / Berkeley Lab Branded


When the JGI LOGO and Berkeley Lab logo are used together, the Lab logo is placed first. Lab logo height equals the height of the icon. Clearance equals the width of the italic letter "*I*" in the JGI logotype.



Logo / Position and Order of Logo Footer

The JGI Logo is positioned on the left, followed by Biosciences, Berkeley Lab and Department of Energy, Office of Science (DOE) logos in the order as shown.

For applications where the horizontal logo with DOE tagline is used as a header, the stacked tall logo can be used as shown.



In some applications like Powerpoint, it is not necessary to include the JGI logo if it appears elsewhere on the page.



Logo placement and treatment on website footer only.



Logo Variation / Acceptable / Horizontal



Horizontal CMYK

Preferred / Use this preferred logo whenever possible



Horizontal 1-Color Black



Horizontal 1-Color Grayscale



Horizontal 1-Color White (for use on dark backgrounds)

Logo Variation / Acceptable / Stacked



(for use on dark backgrounds

(for smaller size applications only)

Stacked Tall 1-Color White (for smaller size applications only)

Logo 10

Logo Variation / Acceptable / Indicia and Icon



СМҮК



1-Color Black



1-Color Grayscale



1-Color White (for use on dark backgrounds)



CMYK



1-Color Black



1-Color Grayscale



1-Color White (for use on dark backgrounds)

Logo Variation / Acceptable / Reverse Color Icon on LBL Blue Background



Horizontal Full Color Reverse on LBL Blue



Stacked Full Color Reverse on LBL Blue



Stacked Tall Full Color Reverse on LBL Blue (for smaller size applications only)



Reversed Full Color Icon on LBL Blue (for use as a graphic element)



Indicia Full Color Reverse on LBL Blue

Logo / Unacceptable



DO NOT resize the icon



DO NOT reposition the icon




DO NOT replace colors



DO NOT use the logo against a background with insufficient contrast or conflicting color

Logo / JGI Family





Our 🐰 JGI

JGI X CSP







Color



Using Color / Primary

An official color palette was developed to represent our brand. The colors chosen reflect the dynamism and excitement of the JGI brand. In order to maintain consistency, it's important to use only the approved colors as outlined below.

The primary color palette represents energy and microbial dark matter (Rich Black, Dark Gray Helix and Light Gray Helix), photosynthesis (Bright Green Plants), water (Slate Blue Water), earth (Terracotta Earth), and sunlight (Yellow Sunlight).

All colors in the JGI primary palette use precise color references, shown in the specifications below. Always use the exact values listed, which correspond to the medium being employed.

Rich Black	Dark Gray Helix	Light Gray Helix	Terracotta Earth	Slate Blue Water	Bright Green Plants	Yellow Sunlight
CMYK	CMYK	CMYK	CMYK	CMYK	CMYK	CMYK
70 / 63 / 62 / 58	62 / 55 / 54 / 28	46 / 38 / 38 / 2	0 / 65 / 100 / 15	50 / 20 / 5 / 25	46 / 8 / 100 / 0	0 / 30 / 80 / 0
RGB	RGB	RGB	RGB	RGB	RGB	RGB
52 / 52/ 52	90 /90 / 90	145 / 144 / 144	211 / 105 / 27	100 / 140 / 170	153 / 189 / 60	253 / 186 / 77
HEX	HEX	HEX	HEX	HEX	HEX	HEX
343434	5a5a5a	919090	d3691b	648caa	98bc3c	fdba4d

Primary

Using Color / Secondary and Tertiary

Our secondary palette gives designers greater flexibility in creating branded materials. These colors are used as accents on elements such as information graphics, charts and graphs. Contact David Gilbert (degilbert@lbl.gov) for guidance on the application of secondary and tertiary colors.

All colors in the JGI secondary and tertiary palettes use precise color references, shown in the specifications below. Always use the exact values listed, which correspond to the medium being employed.

Secondary				Tertiary			
Dark Blue	Forest Green	LBL Blue	Fungi Gray	Genome Purple	Switchgrass Green	Microbe Orange	Data Blue
CMYK	CMYK	CMYK	CMYK	CMYK	CMYK	CMYK	CMYK
68 / 35 / 17 / 40	47 / 11 / 92 / 39	100 / 35 / 32 / 82	26 / 36 / 38 / 68	74 / 51 / 22 / 8	24 / 0 / 98 / 8	0 / 45 / 94 / 0	60 / 19 / 1 / 4
RGB	RGB	RGB	RGB	RGB	RGB	RGB	RGB
79 / 117 / 139	121 /134 / 60	0 / 49 / 60	110 / 98 / 89	103 / 10 / 153	182 / 189 / 0	255 / 158 / 47	123 / 175 / 212
HEX	HEX	HEX	HEX	HEX	HEX	HEX	HEX
4F58B	79863C	00313C	6E6259	676D99	B6BD00	FF9E1B	7BAFD4
PMS	PMS	PMS	PMS	PMS	PMS	PMS	PMS
5405C	7491C	547C	Warm Gray 11C	2109C	390C	1375C	542C

Typography



Typography / Print and Presentations

There are two approved font families in the JGI typography system: Myriad Pro and Trade Gothic Condensed. These two font families were chosen to complement the identity and help convey the character of the brand. It's important to use them as outlined to maintain consistency within layouts.

Myriad Pro		Trade Goth	Trade Gothic Condensed	
light <i>light italic</i> regular italic	ABCDEFGHIJKLM NOPQRSTUVWXYZ	no. 18 <i>no. 18 oblique</i> bold no. 20 <i>bold no. 20 oblique</i>	ABCDEFGHIJKLMN OPQRSTUVWXYZ	
semibold semibold italic bold bold italic black black italic	abcdefghijklmn opqrstuvwxyz		abcdefghijklmn opqrstuvwxyz	
	12345678910		12345678910	

Arial	For Microsoft PowerPoint and Word
regular <i>italic</i> bold bold italic	ABCDEFGHIJKLM NOPQRSTUVWXYZ
	abcdefghijklmn opqrstuvwxyz
	12345678910

Typography / Website

There are two approved font families for use on the JGI website: Karla and Oswald. These two font families were chosen to complement the identity and help convey the character of the brand. It's important to use them as outlined to maintain consistency across pages.

Karla		Oswald	Oswald		
bold italic	ABCDEFGHIJKLM NOPQRSTUVWXYZ	extra light light regular medium semibold bold	ABCDEFGHIJKLMN OPQRSTUVWXYZ		
	abcdefghijklmn opqrstuvwxyz		abcdefghijklmn opqrstuvwxyz		
	12345678910		12345678910		




Templates



Presentations / PowerPoint, Keynote, and Google Slides


JGI Slide Template Standard: Size 4:3



Color, text, information graphics and photography are tools to help make your point, not detract from it. Effects such as 3-D, gradients and unnecessary shadows add clutter, not visual interest. White space serves an important function by creating visual breathing room and focusing the viewer on your content.

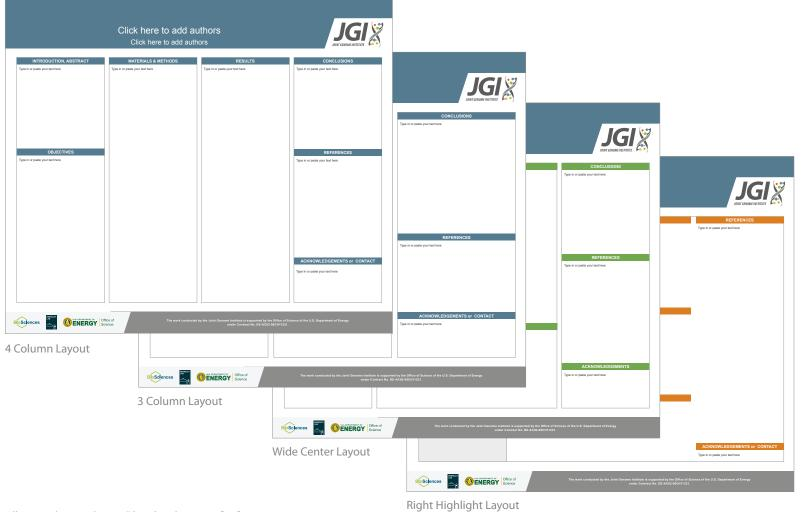
Arial is a universally-available font. It is used in place of JGI's official fonts, Myriad Pro and Trade Gothic Condensed, in Power-Point projects.

JGI Slide Template Wide: Size 16:9



Microsoft PowerPoint / Horizontal Posters

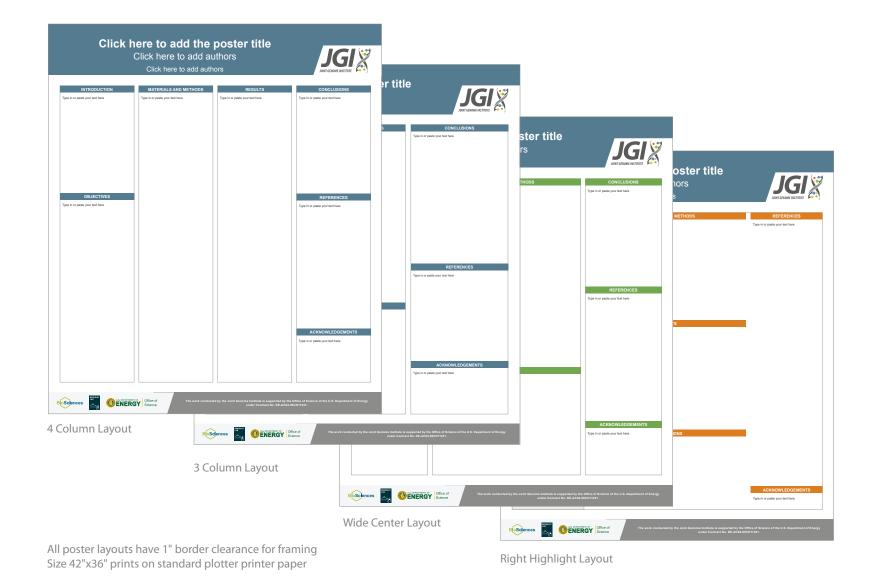
JGI Horizontal Poster Templates: Sizes 42"x36" and 48"x36".



All poster layouts have 1" border clearance for framing. Size 42"x36" prints on standard plotter printer paper.

Microsoft PowerPoint / Vertical Posters

JGI Vertical Poster Templates: Sizes 36"x42" and 36"x48".

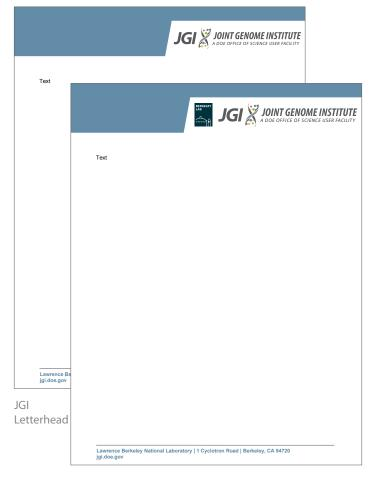


Microsoft Word / Memos and Letterhead

Microsoft Word Templates. Size 8.5"x11".



Arial is a universally-available font. It is used in place of JGI's official fonts, Myriad Pro and Trade Gothic Condensed, in PowerPoint projects.



JGI/Berkeley Lab Memo

JGI/Berkeley Lab Letterhead

Business Card / Specifications and Ordering

Business cards are ordered online: https://creative.lbl.gov/ordering-business-cards/



One Cyclotron Road | Bldg. 91 | Room 00000 Berkeley, CA 94720 t: 000.000.0000 | c: 000.000.0000 f: (or) Personal Pronouns: (she/her/hers) email@lbl.gov | jgi.doe.gov



JGI/Berkeley Lab Business Card — Front



JGI Business Card — Back

Contact

For assistance or additional information: **David Gilbert**, degilbert@lbl.gov

